

nmma.org

# **ECONOMIC SIGNIFICANCE** OF RECREATIONAL BOATING IN

# NORTH CAROLINA



TOTAL ANNUAL **ECONOMIC IMPACT** 

\$246.6 MILLION

# CONGRESSIONAL DISTRICT 2

Number of Recreational Boats\*

25,429

Recreational Boating Industry Businesses

28

**Total Jobs** 

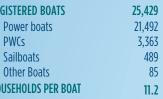
1,937

Annual Recreational Boating-Related Spending

**\$104.9** MILLION

# RECREATIONAL BOATS IN NC-2

TOTAL BOATS*	25,429
REGISTERED BOATS	25,429
Power boats	21,492
PWCs	3,363
Sailboats	489
Other Boats	85
HOUSEHOLDS PER BOAT	11.2









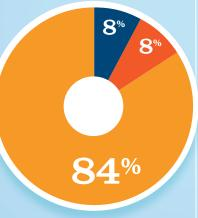




#### RECREATIONAL BOATING **CREATES JOBS IN NC-2**

OTAL BOATING JOBS	1,032
Boat Building	-
Motor / Engine Mfgr.	-
Accessory / Supplies Mfgr.	862
Dealers / Wholesalers	86
Boat Services	84



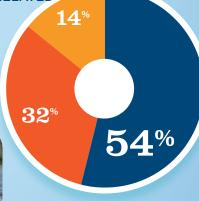


- BOAT BUILDING †
  - MOTOR/ENG. MFGR. †
- ACC./SUPPLIES MFGR.
- DLRS/WHOLESALERS BOAT SERVICES

### RECREATIONAL BOATING-RELATED **BUSINESSES IN NC-2**

TOTAL BUSINESSES	▶ 28
Boat Building	-
Motor / Engine Mfgr.	-
Accessory / Supplies Mfgr.	4
Dealers / Wholesalers	9
Boat Services	15





- BOAT BUILDING †
- DLRS/WHOLESALERS
- MOTOR/ENG. MFGR. †
- BOAT SERVICES
- ACC./SUPPLIES MFGR.

# **ESTIMATED JOBS IMPACT OF RECREATIONAL BOATING-RELATED SPENDING IN NC-2**

EST. TOTAL JOBS	1,937
EST. TOTAL LABOR INCOME	\$80.2
Est. Direct Income Est. Indirect Income	\$32.4 \$20.2
Est. Induced Income	\$27.6



114 INC-2	<b></b>
630	
INDUCED JOBS	7474
360	
	AAA
INDIRECT JOBS	THE STATE OF THE S
	W W W
0.417	
947	
DIRECT JOBS	
	W W

#### RECREATIONAL BOATING **INDUSTRY SALES IN NC-2**

	MILLIONS
Boat Building	\$0.0
Motor / Engine Mfgr.	\$0.0
Accessory / Supplies Mfgr.	\$224.1
TOTAL MFGR. SALES	\$224.1
Dealers / Wholesalers	\$40.5
Boat Services	\$29.7
TOTAL RETAIL & SERVICES SALES	\$70.2
A DOLT DUNING A DIDCHUN	015011500

- BOAT BUILDING
- DLRS/WHOLESALERS BOAT SERVICES
- MOTOR/ENG. MFGR. ACC./SUPPLIES MFGR.



<sup>\*</sup> Total boats are registered boats as reported by states to the USCG.